

Clean Fuel & Lubricant Solutions







Why Filter Fuels & Lubricants?

Today's sophisticated equipment, such as diesel engines with increased injection pressures, requires higher cleanliness levels than ever before. Donaldson bulk filtration systems save on costly component replacement, prevent unplanned downtime and prevent a decrease in fuel efficiency due to injector wear. In short, **Donaldson reduces your total cost of ownership.** Learn more about all things related to diesel fuel at MyCleanDiesel.com.



Table of Contents





Table of Contents

- 3 Why Do I Need Clean Fuel?
- 4 What is Clean Fuel?
- 6 How Do I Get Clean Fuel?
- 8 Fuel and Lubricants Filters
- 10 System Sizing and Design
- **14** Flow Rates and Pressure Drops
- **16** Filter Heads
- **18** Manifolds
- 20 Clean Diesel Kits
- 21 Clean Diesel Carts
- 22 Bulk hP Filters and Heads
- 24 Flow Rates and Pressure Drops
- **26** T.R.A.P.™ Breather
- 28 Reservoir Air Dryer
- 30 Clean DEF Filter
- **32** Accessories





DIESEL IS DIRTY.

As diesel travels from refinery to terminal locations to local bulk storage and finally to your bulk tank, it picks up contamination that is **deadly to today's engines**.

DIRT IS BAD.

Your local distributor likely delivers diesel that meets or exceeds industry standards for fuel cleanliness. This is **not clean enough** for your equipment.

ACHIEVE MORE.

By filtering dirt, water and other contaminants before your fuel ever touches your equipment, you'll eliminate costly downtime, **Keep Running** and **Achieve More.**

GET A CLEAN SOLUTION.

To ensure that you're pumping clean, dry fuel into your equipment, call or email a Donaldson Clean Solutions expert. No matter where you are or the size of your operation, there's a Clean Solution that will help you **Achieve More.**








Achieving the Target Cleanliness of a Fluid

ISO 4406 contamination codes are a way to express fluid cleanliness. The three numbers correspond to the number of particles 4 microns and larger, 6 microns and larger, and 14 microns and larger present in the fluid. This page illustrates what it means to start with a contamination of ISO 22/21/18 and target a cleanliness of ISO 14/13/11.

ISO 4406 CONTAMINATION CODES

Range of number of particles per 100 milliliters







gear/engine oils







Donaldson Delivers

Water Protection

Are your bulk fluids passing large amounts of free water downstream – contaminating vehicles and equipment?

Donaldson's water absorbing filter with super absorbent polymer media, DBB0248, will stop flow if large amounts of free water are detected in your ethanol-free fluids.

Designing systems with water absorbing filters requires careful sizing considerations.

Use the System Sizing and Design section on pages 10 – 13 for information on how to properly configure a filtration system for your application. If further assistance is required contact a Donaldson specialist.



Choosing the Ideal Filters for Your System Doesn't Need to be Complicated

- Select the **right filter** to achieve **targeted ISO cleanliness**. Proper design of the system will help avoid unnecessary costs.
- 2 Determine the **working pressure** of the system and select the filter line compatible with that pressure.
- 3 Different types of fluids have different properties. Fluid viscosity plays an important role in restricting the flow through filters. Select a filter that has compatible media-to-fluid properties and will maintain adequate flow and avoid excessive pressure drops. See pages 14 15 for filter flow rates and pressure drops.





Donaldson Delivers

Superior Bulk Fluid Filtration

Lower Total Cost of Ownership Avoid Unplanned Downtime Maximize Fuel Efficiency Low Installation Costs Custom Designs Modular Solutions
Compact Installation
Low Inventory Costs
Easily Shipped
Easily Serviced



Clean.

Donaldson single-pass filtration on the inlet removes contamination before it can enter your storage tank.

Compact and easy to replace, Donaldson filters are an important line of defense in maintaining fluid quality and can be configured for high flow rates while minimizing pressure drop.

Protect.

T.R.A.P.™ Breathers and Reservoir Air Dryers reduce the risk of moisture and contaminants entering a bulk storage tank so fluids are kept clean and dry. Used together, they'll help guard fluids from free water, airborne contamination and microbial growth for as long as they stay in storage.



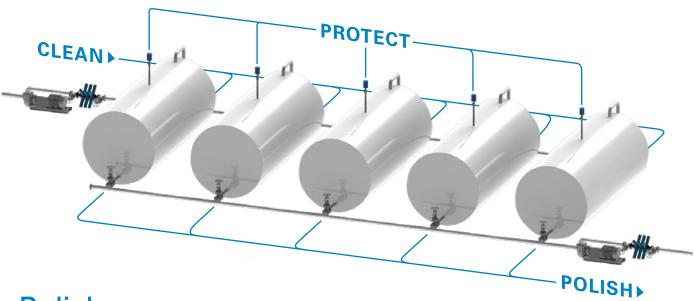












Polish.

Unstable fluids and the tank itself can be a source of contamination. Final filtration on the outlet with Donaldson filters ensures that targeted ISO cleanliness levels are achieved before fluids are pumped into your system.

Achieve More.













Fuel and Lubricants Filters

Premium Donaldson Blue® Clean Solutions filters provide unsurpassed cleanliness in a single pass. They are perfect for inlet and outlet filtration applications. Their spin-on design enables fast and simple filter changes without special tools and provides greater protection from contamination during service than traditional cartridge style filters.

Donaldson Blue bulk fluid filters incorporate our best technology and construction to handle all fuels and lubricants in all operating environments. Donaldson Electrostatic Reduction Technology (D.E.R.T.™) prevents filter media damage from electrostatic discharge. Epoxy is used in filter construction for increased fluid compatibility. E-coating provides maximum corrosion resistance and epoxy adhesion. fluorocarbon o-rings provide reliable sealing and maximum fluid compatibility.



FEATURES

- Highly efficient, state-of-the-art filter media and design
- Unsurpassed filter efficiency
- Cleans to target ISO cleanliness in a single pass
- Modular design can be configured for virtually any flow rate or usage level
- Fast and easy to service

APPLICATIONS

- Single pass filtration for clean fluid transfers
- High efficiency kidney looping
- Inlet and outlet filtration at bulk storage tanks
- Dispenser "polishing" filtration on fuel pumps and hose reels
- Mobile and stationary applications



Filter media damage from Electrostatic Discharge (ESD).

D.E.R.T.™

Donaldson Electrostatic Reduction Technology

Electrostatic discharge can be created when diesel fuel or light oils pass through filter media at high flow rates.

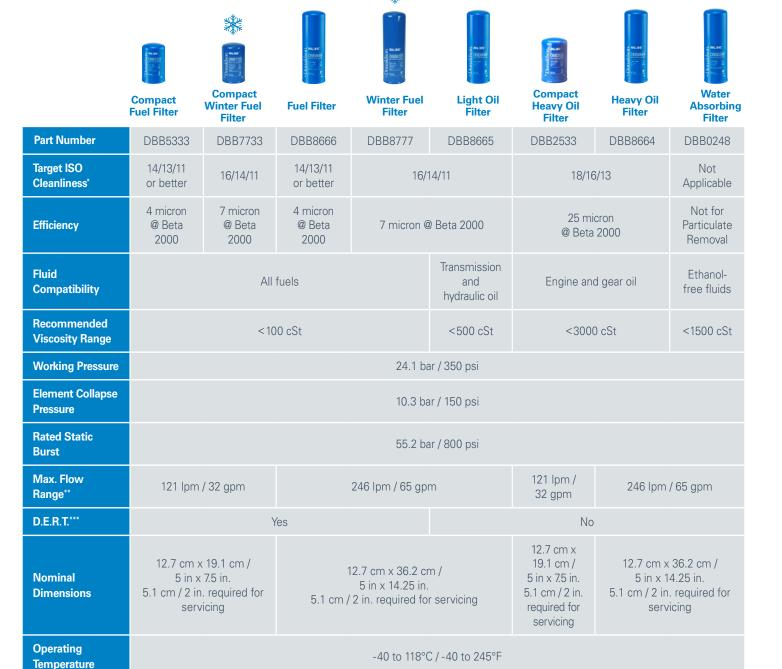
The fluid being filtered may have inadequate conductivity to dissipate the charge generated by high flow filtration applications. The electrical charge can build-up in the fluid until it discharges or sparks across the filter, burning holes in the filter media and letting through harmful contaminants.

Donaldson's proprietary Electrostatic Reduction Technology neutralizes electrical charge and prevents damage to the filter media. This enables efficient single pass fuel filtration in high flow applications.



Fuel and Lubricants Filters





*Select the proper filter by fluid type and OE recommended ISO code. Do not over-filter fluids. Doing so may result in the stripping of beneficial additive.

**Actual flow rate varies based on fluid viscosity, pumping pressure and filter loading.

***D.E.R.T.™ Donaldson Electrostatic Reduction Technology prevents media damage during high flow fuel applications.

See pressure drop flow rate charts on pages 14–15.











System Sizing and Design

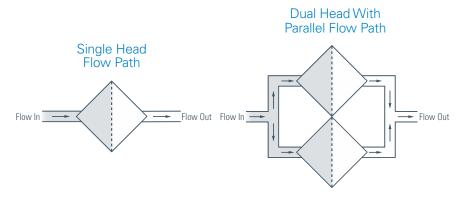


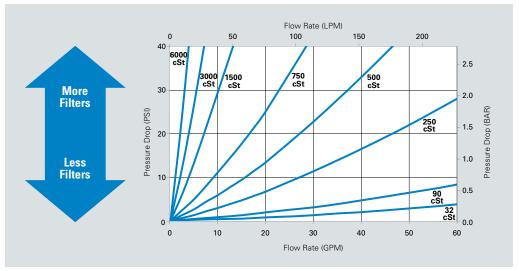


Bulk filtration systems must be designed properly to meet the desired ISO cleanliness code while maintaining the existing flow rates. The filter type and quantity of filters varies based on the desired cleanliness, system pressure and flow rate.

Increasing the **flow rate** will increase the pressure drop across a filter. If the pressure drop is too high, system flow rate can be reduced or damage to the filter can occur. To reduce the pressure drop, increase the number of filters in the system.

The chart below demonstrates the **pressure drop** experienced by a filter with various viscosities and flow rates. The steeper the pressure drop curve, the more filters that must be added to the system.





Additional filters plumbed in parallel will decrease the flow rate per filter, lowering the pressure drop and allowing existing flow rates to be maintained.





The Importance of Temperature in Sizing Your Filtration System

Fluid viscosity, measured in centistokes (cSt) or Saybolt Seconds Universal (SSU or SUS), is the resistance of a fluid to flow (thickness of fluid). Low viscosity fluids pass through filters with less resistance than high viscosity fluids. Higher fluid viscosities have higher pressure drops due to higher resistance passing through the media.

The colder the fluid, the higher the viscosity, so the lowest potential temperature of the fluid during filtration is the best measure for sizing a bulk filtration system. Due to the high specific heat capacity of fluids, the lowest ambient temperature may not be an accurate reflection of the actual fluid temperature. Avoid oversizing your system by using the stored fluid temperature and not the lowest ambient temperature, which tends to be lower than the temperature of the fluid in storage or transport.



Temperature greatly impacts fluid viscosity. Consider that ISO 32 oil at 40°C / 104°F has the same viscosity as diesel fuel (similar to water). When temperatures drop to -20°C / -4°F, the viscosity of that ISO 32 oil increases dramatically to over 2,000 centistokes, which is similar to honey at room temperature.

FUEL / OIL KINEMATIC VISCOSITY COMBINED WITH TEMPERATURE IN CENTISTOKES CST

SAE Ge	ear Oil				75W		80W	85W		90		140	
SAE En	gine Oil		5W	10W		20		30	40	50			
ISO Gra	ade		15	22	32	46	68	100	150	220	320	460	680
°C	°F	Diesel											
120	248				4	4	6	7	9	12	13	18	23
110	230				4	6	7	9	12	15	19	24	30
100	212		1	5	5	7	9	11	15	19	25	32	41
90	194		3	5	7	9	11	15	20	26	34	44	58
80	176		5	7	9	11	15	20	27	36	48	63	85
70	158		6	9	11	15	20	28	39	52	71	95	130
60	140		8	12	15	21	29	40	57	80	110	151	211
50	122		11	15	22	30	43	62	99	128	181	254	365
40	104	1	15	22	32	46	68	100	150	220	320	460	680
30	86	2	21	32	51	76	116	175	271	409	613	907	1,380
20	68	3	33	51	87	135	214	334	536	838	1,290	1,980	3,130
10	50	4	52	87	162	264	438	711	1,190	1,920	3,070	4,870	8,020
0	32	5	85	180	340	585	1,020	1,720	2,990	5,060	8,400	13,900	23,900
-10	14	9	185	375	820	1,500	2,770	4,880	8,890	15,700	27,200	47,000	85,000
-20	-4	15	400	800	2,350	4,650	91,20	16,800	32,300	60,000			





Steps to Sizing a Bulk Application

Define product flow rate, fluid type and pressure drop restriction. New systems should ideally have less than 10 psi / .69 bar pressure drop for fuel and 15 psi / 1 bar pressure drop for lubricants.

Use the table on the page 11 to determine fluid viscosity using the fluid type and temperature.

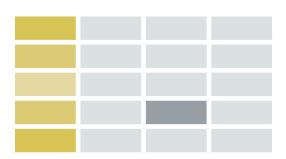
NICOL			CAT	игри	
MEUI	RMATI	IUN	L1AII	HFKI	IVI


FLOW RATE: _____

FLUID TYPE: _____

PRESSURE DROP: _____

TEMPERATURE: _____










Select the appropriate filter based on desired ISO cleanliness code and working pressure (see pages 8 – 9).



You Don't Need To Do It Alone.

Let a Donaldson specialist assist you by providing recommendations on sizing, selection and positioning of Donaldson filters. You can help us design your system by providing:

Responses to steps 1-4 above.

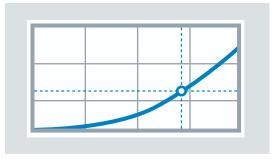
A schematic of your fluid transfer process (hand sketches work great), and/or

Photographs of your site (tanks, inlets and outlets).

Just call 800-374-1374 or visit MyCleanDiesel.com/Survey to get started.

4

Determine the filter pressure drop using the flow rate and the fluid viscosity according to the appropriate chart on pages 11. Add the manifold pressure drop using the flow rate on pages 14 – 15 to calculate total pressure drop.



Divide total pressure drop through one filter by the desired system pressure drop. This number is equal to the amount of filter required to clean the fluid properly at the determined flow rate. If the pressure drop is more than 10 psi / .69 bar pressure drop for fuel and 15 psi / 1 bar pressure drop for lubricants.

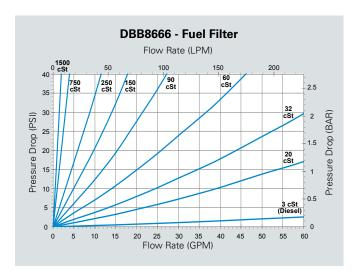


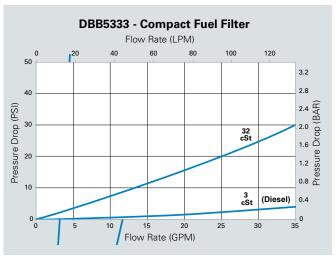


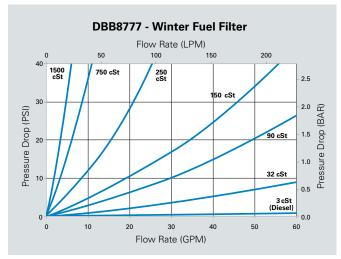


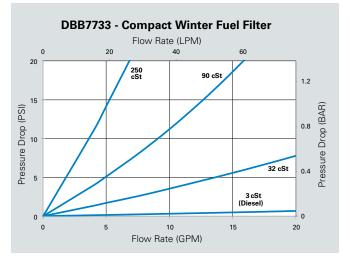
Flow Rates and Pressure Drops

FUEL FILTERS







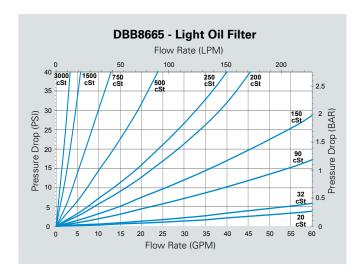


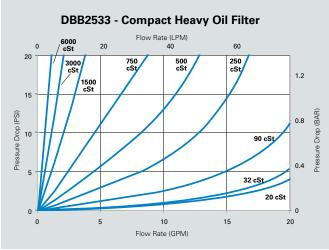


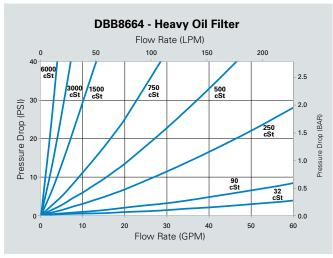


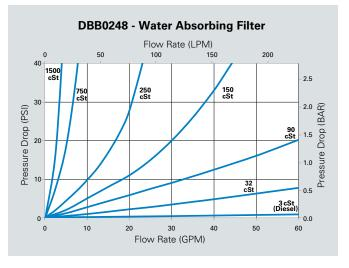
Flow Rates and Pressure Drops

LUBRICANT AND WATER ABSORBING FILTERS











Filter Heads

Clean Solutions filter heads feature robust, aluminum construction with steel inserts to minimize metal-to-metal galling between the head and the filter, even when used with diesel fuel.

The threaded insert contains an O-ring seal to completely seal the clean side of the filter from the dirty side for maximum single pass protection. seals are compatible with a wide range of fluids and maintain their integrity in cold weather.

For maximum cleanliness, use Clean Solutions filter heads with Donaldson Blue bulk fluid filters.



FEATURES

- Steel inserts are safe to use with all fuels
- Threads contain an O-ring to completely seal the clean side from the dirty side of the filter
- Heads are pre-ported for optional pressure gauges and service indicators

APPLICATIONS

- For use with Clean Solutions filters
- Compatible with all diesel fuels and lubricants





Single Filter Head



Dual Filte

NEW TOWN			
		Donaldson. @	
DIEZET	State of the state	I	
		10	(6)

		1
046		
	On. R.	

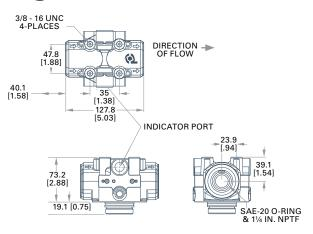
	Filter Head	1¼ in. NPTF	Head		
Part Number	P570329	P570330	P568583		
Connection	SAE-20 O-ring	1¼ in. NPTF	1½ in. SAE 4-Bolt Code 61 Flange		
Filter Quantity*	1	1	2		
Max. Flow Range**	246 lpm	473 lpm / 125 gpm			
Fluid Compatibility	All fuels and lubricants				
Working Pressure	Vorking Pressure 24.1 bar / 350 psi				
Rated Static Burst		55.2 bar / 800 psi			
Operating Temperature	-4	0 to 118°C / -40 to 24	5°F		
Indicator Port	Indicator Port Use to adapt pressure gauges or sampling ports (sold separately see page 34).				
Materials	Aluminum head with threaded steel inserts and fluorocarbon seals				
Compatible Filters		7733, DBB8666, DBE 2533, DBB8664, DBE			

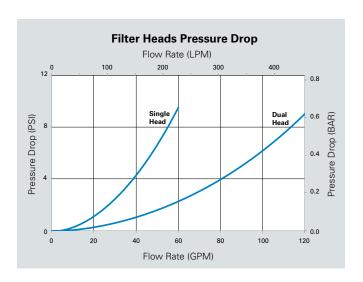
*Filters sold separately

^{**}Actual flow rate varies based on fluid viscosity, pumping pressure and filter loading.

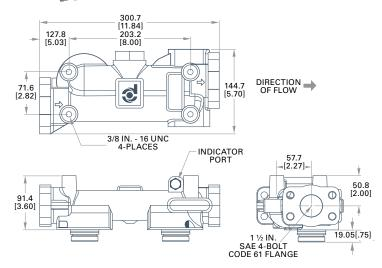


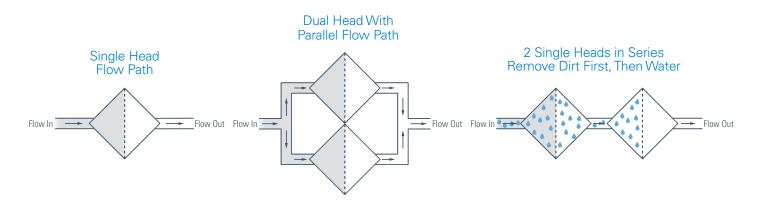






Dual Filter Head P568583







Manifolds

Clean Solutions Filter Manifolds extend service intervals or increase flow rate beyond the capability of a single or dual filter head. Two or more manifolds can be plumbed together to accommodate even larger flow rates.

Manifolds split flow evenly between the individual filters. Fluid passes through only one of the filters on its way across the manifold. Dividing the flow between multiple filters plumbed in parallel reduces the pressure drop through each filter.

The combination of Clean Solutions manifolds and filters ensure that your equipment receives the cleanest possible fuel and oil.



				EF	
		4 Filter Manifold	8 Filter Manifold	10 Filter Manifold	Inline 12 Manifold
	Part Number	P561880	P568932	P568933	1KDFF1012
	Filter Quantity*	4	8	10	Up to 12
	Mounting Connection	2 in. ANSI 150 Flange	2	1 in. ANSI 150 Flang	е
NO I	Max. Flow Range**	946 lpm / 250 gpm	1893 lpm / 500 gpm	2271 lpm / 600 gpm	2650 lpm / 700 gpm
	Shipping Weight	64 kg / 140 lbs	141 kg / 310 lbs	177 kg / 390 lbs	58 kg / 128 lbs
	Pressure Gauges	2 pcs 0-11	Accessories Sold Separately		
	Sampling	Inclu	ides up-stream and sampling ports wi	down-stream mini- th M16 x 2 thread	mess
	Fluid Compatibility		All fuels and	d lubricants	
	Working Pressure	20.0 har / 290 nsi			10.3 bar / 150 psi
	Construction	Painted carbon steel nine with aluminum heads			No external aluminum
	Compatible Filters	DBB5333, DBB7733, DBB8666, DBB8777, DBB8665, DBB2533, DBB8664, DBB0248			
	Operating Temperature	-40 to 118°C / -40 to 245°F			

*Filters sold separately

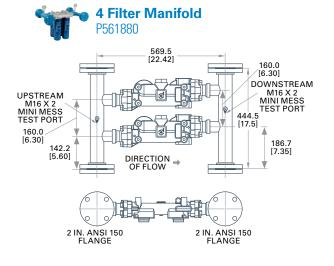
^{**}Actual flow rate varies based on fluid viscosity, pumping pressure and filter loading.





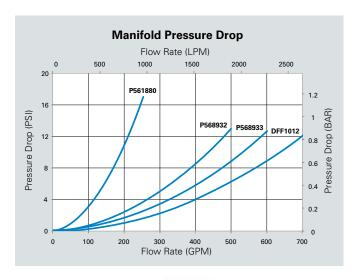
FEATURES

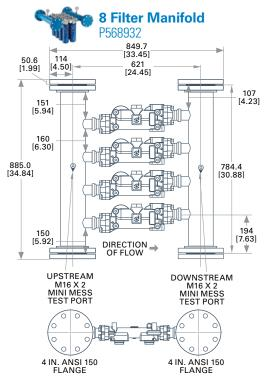
- Fast, easy and safe to service
- Requires no electrical or air hook-ups
- Large capacity in small footprint
- Flexible mounting options (horizontal or vertical)
- Cost effective high capacity system

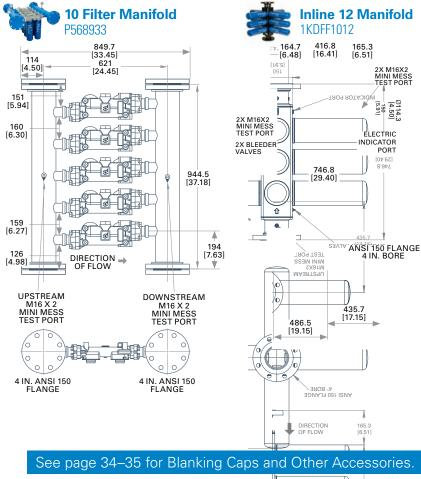


APPLICATIONS

- Bulk fuel and lubricant filtration and water removal
- High flow transfer into or out of tanks and dispensing equipment
- Hard-to-filter high viscosity oils
- · Inline industrial filtration of gear oils and lubricants
- Kidney loop applications







164.7





Clean Diesel Kits

Donaldson Clean Diesel Kits provide simple, effective outlet filtration on fuel dispensers to allow you to pump clean fuel into your vehicles and equipment.

These kits are easy to install on any fuel dispenser and come with everything needed to filter out even the finest contaminants before they can enter your equipment's fuel system. With the included easy-to-follow, step-by-step instructions, you'll have effective, efficient filtration in minutes.





COMPACT X011745 Parallel Filtration

For flow rates up to 121 LPM / 32 GPM

The Compact Clean Diesel Kit is designed for use on mobile service trucks, slip tanks, D-tanks, inside fuel dispensers and other tight locations.



HIGH-CAPACITY X011450

Parallel Filtration

For flow rates up to 473 LPM / 125 GPM

The High Capacity Clean Diesel Kit includes a dual head with two identical filters plumbed in parallel to accommodate higher flow rates and usage volumes.



STANDARD X011448 Parallel Filtration

For flow rates up to 246 LPM / 65 GPM

The Standard Clean Diesel Kit is perfect for smaller operations that need clean fuel delivered efficiently in any environment.



CLEAN AND DRY X011449

Series Filtration

For flow rates up to 189 LPM / 50 GPM

The Clean and Dry
Diesel Kit removes fuel
contamination, stops water
and provides extra protection
for your fuel in storage with
the T.R.A.P.™ Breather.

See page 17 for Parallel and Series Filtration Flow Paths.







Clean Diesel Carts

Clean Diesel Carts are the perfect solution for fuel transfer and kidney loop applications. A high efficiency fuel filter and water absorber (included) work together to ensure that your diesel is both clean and dry.

The carts are powered by top quality pumps in your choice of AC 120V, DC 12V, or DC 24/12V. Maximum flow rates range from 56 lpm / 15 gpm to 80 lpm / 21 gpm, which makes short work of cleaning small to medium sized tanks. Easy to read, green to red service indicators on the two filters function independently, alerting the operator when one of the filters needs changing.









Clean Fuel Cart



Part Number	X011407	X011408	X011431					
Replacement Filter Elements	DBB8666 Fu	DBB8666 Fuel Filter & DBB0248 Water Absorbing Filter						
Target ISO Cleanliness		14/13/11 or better						
Fluid Compatibility	All diese	el fuels and up to B20 bio-diese	el blends					
Efficiency		4 micron @ Beta 2000						
Water Absorbing Filter	St	cops all free and emulsified wat	er					
Service Interval	25 psi service indicator moves from green to red							
Pump Model	Piusi® Panther 56	Piusi® Panther DC 12V	Piusi® Panther DC 24/12V					
Power Consumption	700 Watts	420 Watts (35 amps @ 12V)	600 Watts (25 amps @ 24V) 192 Watts (16 amps @ 12V)					
Working Pressure	1.6 bar / 23 psi	1.5 bar / 22 psi						
Relief	Internal bypass valve							
Max. Flow Range	56 lpm / 15 gpm	56 lpm / 15 gpm	70 lpm / 18 gpm @ 24V 35 lpm / 9 gpm @12V					
Duty Cycle	Continuous	30 minutes	30 minutes					

shop.donaldson.com Clean Fuel & Lubricant Solutions • 21





Bulk hP Filters and Heads

Filtering oil prior to dispensing into equipment is critical to meet the ISO cleanliness specifications demanded by today's OEM's. Donaldson Bulk hP filters provide high efficiency filtration in a single pass.

Service shops use high pressure pumps to force oil through long lengths of piping and hose reels prior to dispensing into equipment. Donaldson Bulk hP filters remove contaminants delivered in oil and picked up in storage or delivery lines during final transfer. They ensure the required ISO cleanliness level is met every time.







hP Single Head

hP Head with Bypass



Part Number	P566023	P566024			
Working Pressure	68.9 bar / 1000 psi				
Indicator	Yes				
Bypass Valve	Yes 3.4 bar / 50 p				
Connections	SAE-16 O-ring				



	Bulk hP Filter	Bulk hP Filter	Bulk hP Filter			
Part Number	P565184	P565185	P565183			
Target ISO Cleanliness	14/13/11	16/14/11	18/16/13			
Fluid Compatibility	Petroleum Based Oils and Phosphate Ester Fluids					
Max. Flow Range	x. Flow Range 189 lpm / 50 gpm					
Efficiency	4 micron 8 micron @ Beta 2000 @ Beta 2000		14 micron @ Beta 2000			
Working Pressure		68.9 bar / 1000 psi				
Element Collapse Pressure	20.7 bar / 300 psi					
Application	Hydraulic, gear, transmission and engine oils					
Rated Static Burst 151.7 bar / 2200 psi						



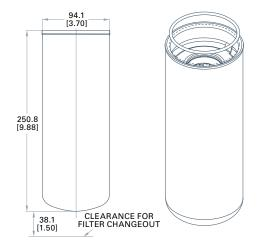


FEATURES

- Up to 68.9 bar / 1000 psi working pressure
- Extended life filters with high dirt holding capacity
- Easy disposal with recyclable can and incinerable element
- Compact design requires only 38 mm / 1.5 in. clearance for servicing

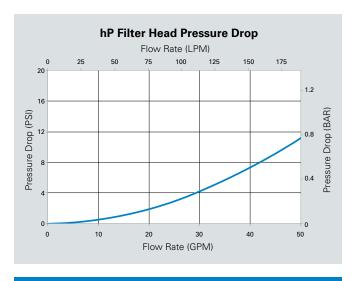
Bulk hP Filter Heads P566023 | P566024 114 [4.50] 11.38| 119.8 14.72| OF FLOW NDICATOR PORT 135.1 [1.38] 109.5 [4.31]





APPLICATIONS

- Lube shops
- Mobile service trucks
- Other higher pressure single pass applications



See System Sizing and Design on page 10 and pressure drop / flow rate curves on page 25.

A WARNING

THERMAL EXPANSION Donaldson highly advises following the pump manufacturer's relief recommendations. Pump manufacturers offer relief valves to protect against over pressurization. A mere 5.5°C / 10°F increase in oil temp can add 31 bar / 450 psi to the system while the pump is shut off.





Fuel/Oil Kinematic Viscosity

COMBINED WITH TEMPERATURE IN CENTISTOKES CST

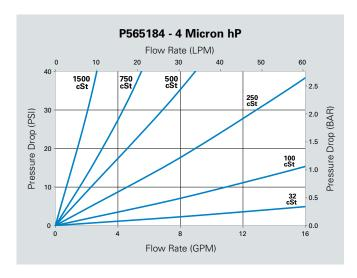
SAE Ge	ear Oil				75W		80W	85W		90		140	
SAE En	gine Oil		5W	10W		20		30	40	50			
ISO Gra	ade		15	22	32	46	68	100	150	220	320	460	680
°C	°F	Diesel											
120	248				4	4	6	7	9	12	13	18	23
110	230				4	6	7	9	12	15	19	24	30
100	212		1	5	5	7	9	11	15	19	25	32	41
90	194		3	5	7	9	11	15	20	26	34	44	58
80	176		5	7	9	11	15	20	27	36	48	63	85
70	158		6	9	11	15	20	28	39	52	71	95	130
60	140		8	12	15	21	29	40	57	80	110	151	211
50	122		11	15	22	30	43	62	99	128	181	254	365
40	104	1	15	22	32	46	68	100	150	220	320	460	680
30	86	2	21	32	51	76	116	175	271	409	613	907	1,380
20	68	3	33	51	87	135	214	334	536	838	1,290	1,980	3,130
10	50	4	52	87	162	264	438	711	1,190	1,920	3,070	4,870	8,020
0	32	5	85	180	340	585	1,020	1,720	2,990	5,060	8,400	13,900	23,900
-10	14	9	185	375	820	1,500	2,770	4,880	8,890	15,700	27,200	47,000	85,000
-20	-4	15	400	800	2,350	4,650	91,20	16,800	32,300	60,000			

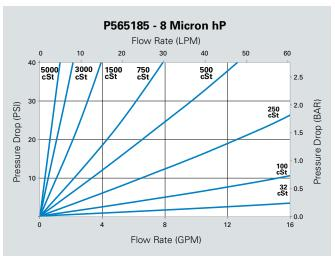


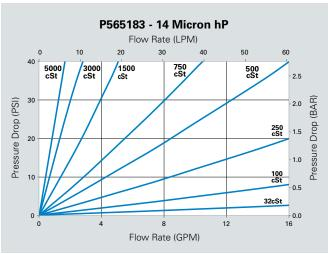


Flow Rates and Pressure Drops

LUBRICANT FILTERS







shop.donaldson.com Clean Fuel & Lubricant Solutions • 25



T.R.A.P.™ Breather

The Thermally Reactive Advanced Protection (T.R.A.P.™) Breather assembly protects the fluids in your storage tank from airborne particulate moisture contamination and ambient moisture.

It combines a high capacity 3 micron air filter with a deliquescent breather that dries itself when air is expelled from the tank. This self-regenerating capability of T.R.A.P.™ enables extended life and functionality.

Keep your fluids clean and dry with a Donaldson T.R.A.P.™ Breather.



Tanks sizes above 37,854 L / 10,000 gal may require multiple units and pressure vacuum relief valves.

Contact Donaldson for assistance.



000	FUEL LEVEL DECREASES	

Assembly Part Number	X920006			
Efficiency	97% efficient @ 3 microns			
Max. Flow Range	Combined inlet and outlet flow up to 1500 lpm / 400 gpm maximum			
Overflow Check Valve	Opens at 10 mbar / 4 in. H ₂ O			
Operating Temperature	-40 to 93°C / -40 to 200°F			
Fluid Compatibility	Safe for use with all fuels and lubricants			
Indicator	Standard mechanical			
Construction	ABS housing, Urethane end caps			
Connection	1½ in. NPT female			
Replacement filter	P923075 spin on			
Ground Level Restriction Indicator*	X220074			
Restriction Gauge Kit* (Gauge & Fitting)	X002103			
Restriction Limit	20" H ₂ O / 5 kPa			

*Indicators sold separately



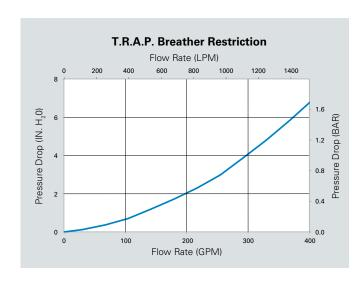



FEATURES

- High efficiency air filtration
- Longer life and lower airflow restriction than typical silica gel breathers
- Self-regenerating moisture adsorption
- Easy to service

APPLICATIONS

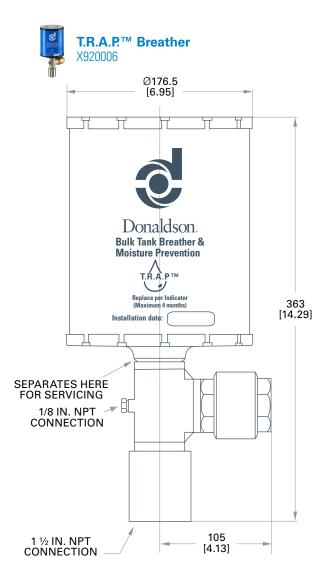
- For use with all fuels and lubricants
- Above and below ground tanks
- Mobile service trucks
- Indoor or outdoor applications
- Most tanks up to 37,854 L / 10,000 gal (large tanks may require multiple units)





A WARNING

Always locate your tank's name plate and cross check against the flow chart above to ensure safety. Use maximum flow INTO tank for validating pressure rating and flow OUT OF tank for vacuum ratings. **DO NOT EXCEED TANK PRESSURE OR VACUUM.**







Reservoir Air Dryer

The Donaldson Reservoir Air Dryer eliminates the need to continually replace conventional desiccant breathers, enhancing reservoir breathing systems by continuously purging and dehydrating reservoir head space.

With no electrical requirements, the Donaldson Reservoir Air Dryer combats ambient ingression of moisture by introducing a steady stream of clean, dry air to the reservoir. This constant airflow helps sustain optimal conditions and prevents the formation of condensation and rust in the reservoir, minimizing the potential for particulate and water ingression through reservoir access points.

When combined with a T.R.A.P.™ Breather, the complete system keeps moisture and contamination out, even if fluid flow rate out of the tank surpasses the Reservoir Air Dryer flow rate into the tank.



Reservoir Air Dryer

	Reservoir Air Dryer
Assembly Part Number	P575852
Efficiency	Reduces dew point as much as 66°C / 150°F
Outlet Flow Volume @100 psi and dew point suppression	14.2 slpm / 0.5 scfm maximum
Inlet Air required @ 100 psi	22.7 slpm / 0.8 scfm maximum
Pre-Filter Condition	Visual Indicator (Green/Red)
Pressure Regulator	Dial Gauge
Coalescer Drain	Automatic Float Type
Max Working Pressure	8.00 bar / 116 psi
Max Operating Temperature	52°C / 125°F
Fluid Compatibility	Petroleum and Phosphate Ester Fluids, Diesel Fuels*
Inlet/Outlet Connection	¼ in. NPT
Mounting Bracket	3/8 in 16 UN Threaded Nut
Weight	<3 kgs / <5 lbs
Replacement	Coalescing Pre-Filter**
	Efficiency Outlet Flow Volume @100 psi and dew point suppression Inlet Air required @ 100 psi Pre-Filter Condition Pressure Regulator Coalescer Drain Max Working Pressure Max Operating Temperature Fluid Compatibility Inlet/Outlet Connection Mounting Bracket Weight

*The Reservoir Air Dryer is not recommended for use on gasoline holding tanks or for the head space of any flammable liquid (Flash Point of 38°C / 100°F)

**Supplied by IMI Norgren® as part number P925-09. Norgren is a registered trademark of IMI Precision Engineering







FEATURES

- The clean, dry air sweep dehydrates the reservoir head space and removes dissolved moisture from exposed oils and fuels*
- Operates with standard plant air; instrument quality air is not required.
- Sub-micron coalescing air filter collects oil and water droplets and fine particles from inlet air
- Automatic drain purges captured liquid with no intervention required
- Visual indicator monitors filter condition
- Membrane air dryer reduces plant air dew point by as much as 83°C / 150°F
- Pressure regulator de-pressurizes the air and ensures that the proper flow rate of air is introduced into the reservoir

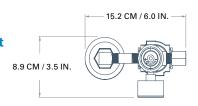
APPLICATIONS

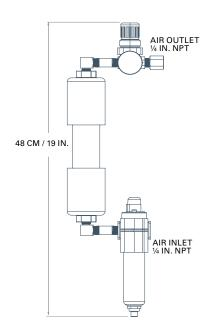
- Lubricant system reservoirs
- Diesel storage tanks
- Oil storage tanks
- Gear boxes
- Hydraulic reservoirs



*The Reservoir Air Dryer is not recommended for use on gasoline holding tanks or for the head space of any flammable liquid (Flash Point of 38°C / 100°F)









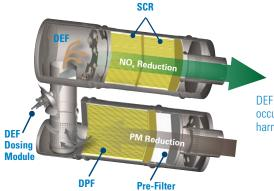
Clean DEF Filter

Today's Selective Catalytic Reduction (SCR) emissions control systems require clean Diesel Exhaust Fluid (DEF) for precise dosing and complete atomization to occur. However, contamination from transfer and storage or corrosion from incompatible materials can prevent your SCR system from getting the clean DEF it needs for proper operation.

The Donaldson DEF filter catches contaminants before they reach your vehicle or equipment and the onboard DEF filter. Clean DEF ensures proper function of the SCR and extends the life of the onboard DEF filter.







DEF must be clean for proper dosing to occur and turn NOx from exhaust into harmless nitrogen and water vapor.



DEF Filter Housing

P575057 (1 in. NPT) Includes mounting bracket and filter wrench

DEF Filter

P575059 Sold Separately



P575060 Replacement Part



Efficiency

Max. Flow Range

Working Pressure

Indicator Port

Operating Temperature

Part Number

and litter wrench

1 micron @ Beta 5000 (99.98%)

38 lpm / 10 gpm

20.7 bar / 300 psi

-11 to 50°C / 12 to 122°F

¼ in. NPT, upstream and downstream

Housing Construction 316 stainless, EPR O-ring

Filter Material Polypropylene, EPDM gaskets

Drain Plug ¼ in. NPT





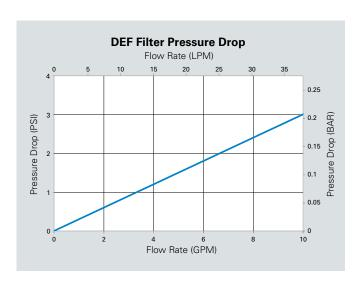


FEATURES

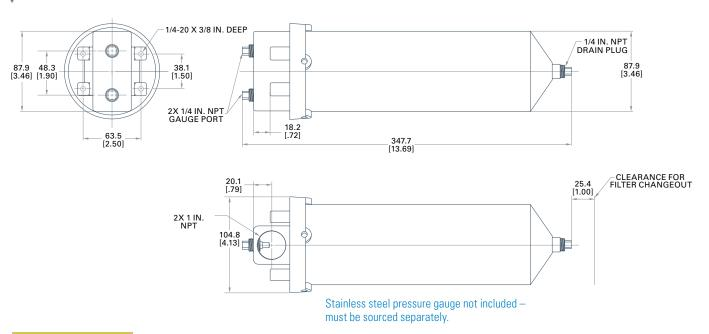
- 1 micron at beta 5000 efficiency
- 316 stainless steel housing
- Precise knife edge internal seal
- Heavy duty construction
- Maximum working pressure of 20.7 bar / 300 psi
- Leak-free O-ring seal
- Integrated gauge/sample ports
- Replacement filters available individually

APPLICATIONS

 DEF dispensers up to 38 lpm / 10 gpm



DEF Filter Housing P575057



ACAUTION

DEF IS HIGHLY CORROSIVE. All pipe fittings must be compatible with DEF. Most plastics as well as stainless steel are acceptable. Carbon steel, zinc, aluminum, brass, copper, etc. are not recommended due to undesirable chemical reactions. If any of these materials are used in your system they should be immediately replaced with a compatible material.





Accessories

Clean Solutions offers service indicators, patch test kit and other accessories that complement Donaldson bulk fluid filtration products. Accessory options allow you to meet specific installation and operation requirements.

We offer everything you need to ensure that your systems continue to operate at their peak performance levels.



PRESSURE GAUGES AND SERVICE INDICATORS

Part Number	Image	Description	Application
P173944		3-Wire Electrical Service Indicator 1.38 bar / 20 psi open/closed	Use with all Clean Solutions heads and manifolds, microprocessor compatible
P165965		Visual Service Indicator 1.72 bar / 25 psi	For single heads and hP heads, industrial grade green to red
P573682	3	Upstream Pressure Gauge Adapter	For single and dual heads, 1/8 in. NPT
P573681		Pressure Gauge, 4.1 bar / 0-60 psi	For single and dual heads, $1/8$ in. NPT, center back mount, $1/2$ in. diameter, use with P573682 adapter
P579714		Pressure Gauge, 6.89 bar / 0-100 psi	For single and dual heads, 1/8 in. NPT, center back mount, 2 in. diameter, use with P573682 adapter
P563212		Mini Mess Sample Port	For all Clean Solutions heads and manifolds, 1/8 in. NPT to M16 x 2
P563809		Direct Gauge Adapter	For Clean Solutions manifolds, M16 x 2 to 1/4 in. NPT adapter, use to mount pressure gauge to test point
P562709		Pressure Gauge, 11.0 bar / 0-160 psi	For Clean Solutions manifolds, stem mount, 2½ in. diameter, use with P563809 adapter
X220074	6 F. 6	Ground Level Restriction Indicator Kit	For T.R.A.P.™ Breather assemblies, allows ground level monitoring





PARTS

Part Number	Image	Description	Application
DFF1005		I-12 Blanking Cap	Blank off up to 6 orifices on I-12 manifold for flush mounting
P563107		4-Bolt Code 61 Flange to 1½ in. NPT Adapter	Adapts P568583 Dual Head to 1½ in. NPT
P573642		Threaded Pipe Nipple	11/4 in. NPT, for connecting two P570330 single heads in series
P164050	\bigcirc	Threaded Insert O-rings	Replacement o-rings for heads and manifolds. Not for use on hP heads
P564669		ABS Breather, 3 Micron	Small oil tanks under 1000 L / 250 gal, 1 in. NPT, splash containment for mobile applications

SAMPLING TOOLS

Part Number	Image	Description	Application
P573414	1	Upstream Sampling Port Adapter	For single, dual heads, and hP heads, SAE-4, use with P563224 for sampling
P573415		Downstream Indicator Port Adapter	For single, dual heads, and hP heads, SAE-4, use with P563224 for sampling
P577505		Upstream & Downstream Sampling Port Adapter	For single, dual heads, and hP heads, SAE-4, use with P563224 for sampling
P563224	Man Co	Mini Mess Sample Port	For all Clean Solutions heads and manifolds, SAE-4 to M16 x 2, use with P573414 and P573415 adapters
P563250		Mini Mess Sample Port Hose Assembly, 12 in.	1620 series M16 x 2 thread, for use with P563212 and P563224 mini mess test points
P563252	() () () () () () () () () ()	Mini Mess Sample Port Hose Assembly, 24 in.	1620 series M16 x 2 thread, for use with P563212 and P563224 mini mess test points

shop.donaldson.com Clean Fuel & Lubricant Solutions • 33





PATCH TEST KIT

Fluid analysis is a snapshot of what is happening inside your equipment. It tells you the condition of the fuel or lubricant and identifies component wear and contamination in virtually any application. The Donaldson Patch Test Kit (Part No. X009329) allows you to conduct immediate on-site particulate analysis in as little as ten minutes.

Using the patch test method, you can quickly and reliably assign a three-digit cleanliness code per ISO 4406-1999 to a given fluid sample. Simply pull a 25 mL fluid sample through a patch membrane filter and compare oil sample particle distribution with the Fluid Cleanliness Comparison Guide (included) to assign an ISO Cleanliness Code.

- Use this kit to determine which systems need improved filtration
- When improvements are made, use it to monitor the cleanliness status of the system.
- A great alternative to expensive, portable electronic devices

Benefits

- Easy to use
- Results in as little as 10 minutes
- Measures particulate levels
- Provides reliable results



Case Size: Height: 368.3 mm / 14.5 in. | Width: 489 mm / 19.25 in. | Depth: 197 mm / 7.75 in. | Case Weight: 4.51 kg / 9.95 lbs.

The **Donaldson Patch Test Kit** includes enough supplies for 200 fluid samples. All apparatus is securely packaged and well-protected with laser-etched foam in a sturdy carrying case.

Finding your Donaldson filter online has never been easier.



DIESEL.

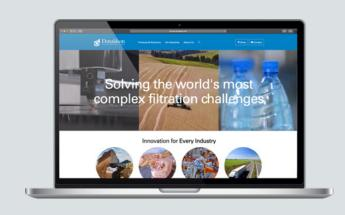
Do you want to ensure you are pumping clean, dry fuel into your equipment? Check out **MyCleanDiesel.com** to find a Clean Solution offering that will help keep you running and *Achieve More*.

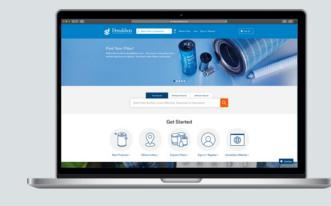
Need additional assistance? Fill out our survey for help from a Donaldson representative: **MyCleanDiesel.com/Survey.**



DISCOVER.

Looking for a complete filtration system or advice on choosing the right filter option? Go online to **donaldson.com** to learn about the broad range of filtration solutions offered by Donaldson – and to help you decide which option is right for your application.





DECIDE.

If you're an equipment owner that needs to purchase filters and parts – it's easy to find the right Donaldson part, make an online shopping list and even request a quote from one of our distributors. We make finding filters *easier than easy* at **shop.donaldson.com.**











Global Presence with a Local Touch

At Donaldson, we've built a strong, flexible and responsive distribution network to serve our customers around the world.

Localized Manufacturing – It starts with 30+ manufacturing locations around the world – producing most filters in the regions where they're used.

Primary Distribution Centers – Filters then move to our regional warehouses and distribution center hubs - meaning the filters you need are never far away.

Logistics – We work with a network of transportation and logistics companies, consolidators and cross-docking facilities to deliver products to distribution partners quickly and efficiently.

Distribution Partners – We've built one of the largest, strongest and most responsive distributor networks in the filter industry - meaning you can find the filters and support you need, nearly anywhere in the world.





Donaldson Company, Inc. Minneapolis, MN

North America 800-374-1374

MyCleanDiesel.com donaldson.com shop.donaldson.com

As a global organization, we have offices throughout the world. Please direct your inquiry to **clean.solutions@donaldson.com**. This will enable us to address your inquiry in the shortest possible time.

Latin America Europe & Middle East Greater China
Caribbean South Africa Japan

Australia India

Brochure No. F111500 ENG (10/2020)

© 2020 Donaldson Company, Inc. All rights reserved. Donaldson Company, Inc. reserves the right to change or discontinue any model or specification at any time and without notice. Printed in the U.S.A.